

25A Single-phase Glass-passivated Bridge Rectifier

Voltage Range 50 to 1000 Volts

FEATURES

UL Recognized File # E-96005
Glass passivated junction
Ideal for printed circuit board
Reliable low cost construction
Plastic material has Underwriters Laboratory
Flammability Classification 94V-0
Surge overload rating to 300 amperes peak
High case dielectric strength of 2000 V_{RMS}

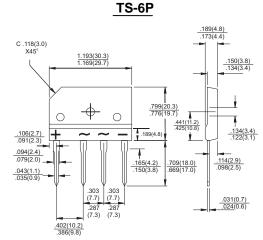
MECHANICAL DATA

Case: Molded plastic

Terminals: Leads solderable per MIL-STD-750, method 2026

Weight: 0.3 ounce, 8 grams

Mounting torque: 8.17 in. lbs. max.



Dimensions in inches and (millimeters)

Ph

RoHS compliant.

Maximum Ratings and Electrical Characteristics

Rating at 25°C ambient temperature unless otherwise specified. Single phase, half wave, 60 Hz, resistive or inductive load.

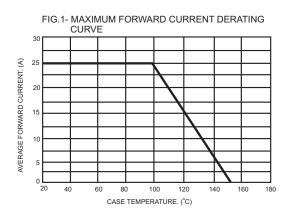
For capacitive load, derate current by 20%

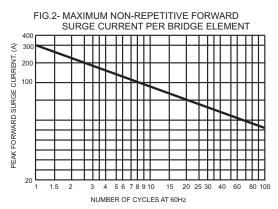
Parameter	Symbol	TS25P 01G	TS25P 02G	TS25P 03G	TS25P 04G	TS25P 05G	TS25P 06G	TS25P 07G	Units
Maximum Recurrent Peak Reverse Voltage	V_{RRM}	50	100	200	400	600	800	1000	V
Maximum RMS Voltage	V_{RMS}	35	70	140	280	420	560	700	V
Maximum DC Blocking Voltage	V_{DC}	50	100	200	400	600	800	1000	V
Maximum Average Forward Rectified Current See Fig. 1	I _(AV)	25.0							Α
Peak Forward Surge Current, 8.3 ms Single Half Sine-wave Superimposed on Rated Load (JEDEC method)	I _{FSM}	300							Α
Maximum Instantaneous Forward Voltage @25A	V_{F}	1.1							>
Maximum DC Reverse Current @ T _A =25°C	I _R	10.0							uA
at Rated DC Blocking Voltage @ T _A =125°C	יא	500							uA
Typical Thermal Resistance (Note)	$R\theta_{JC}$	0.6							°C/W
Operating Temperature Range	TJ	-55 to +150							°C
Storage Temperature Range	T _{STG}	-55 to + 150							°C

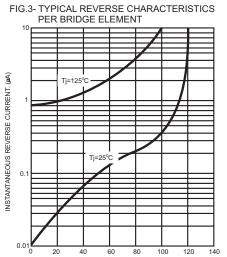
Note: Thermal resistance from junction to case with device mounted on 5" x 7" x 0.25" Al-plate heatsink.



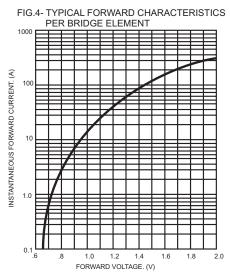
RATINGS AND CHARACTERISTIC CURVES







PERCENT OF RATED PEAK REVERSE VOLTAGE. (%)



Information furnished by Silicon Standard Corporation is believed to be accurate and reliable. However, Silicon Standard Corporation makes no guarantee or warranty, express or implied, as to the reliability, accuracy, timeliness or completeness of such information and assumes no responsibility for its use, or for infringement of any patent or other intellectual property rights of third parties that www.BataSheetaU.com use. Silicon Standard reserves the right to make changes as it deems necessary to any products described herein for any reason, including without limitation enhancement in reliability, functionality or design. No license is granted, whether expressly or by implication, in relation to the use of any products described herein or to the use of any information provided herein, under any patent or other intellectual property rights of Silicon Standard Corporation or any third parties.